# ULTIMATE POWER SOLUTION (FZC) The world's best dealer on Diesel Power Generation, Control Systems & Power Solution

POWERED BY



**CERTIFIED BY** 







### 230 KVA 50Hz **3 PHASE**

GENERATING	SET MODEL	11DS D 230

Output Ratings	Prime	Standby
380-415 V, 3 ph, 50 Hz, 1500 rpm	230 KVA	236 KVA
	184 KW	189 KW
380-415 V, 3 ph, 60 Hz, 1800 rpm	248 KVA	250 KVA
	198 KW	202 KW

#### **ENGINE/ TECHNICAL DATA**

Frequency and Engine Speed

Ratings at 0.8 Power Factor

60Hz & 1800rpm

	<b>3. 3. 1. 1. 1. 1. 1.</b>
Engine Make	PERKINS
Engine Model	1506A-E88TTAG3
Governing Type	Electronic
Number of Cylinders	6
Cylinder Arrangement	Vertical in line
Bore and Stroke mm	112 X 149
Displacement/ Cubic Capacity litres	8.8
Induction System	Turbocharged aftercooled
Cycle	4 stroke
Combustion System	Direct Injection
Compression Ratio	16.1:1

Gross Engine Power kW(hp)	222(298)	244(305)
Fuel Consumption @50% load L/hr	29	29
@75% load L/hr	42	42
@100% load L/hr	56	56
Total Lubrication System Capacity litres	41	41
Total Coolant Capacity (inc. radiator) litres	25	25

50Hz & 1500rpm

Image is for Illustrative purpose only





# 250 KVA

60Hz

3 PHASE

#### ALTERNATOR DATA

Make	<b>UPS/ Leroy Somer</b>
Model	UPS274G/ (TAL)046C
No. of Bearings	1
Insulation class	Н
Wires	6/12
Ingress Protection	IP23
<b>Excitation System</b>	Shunt
Winding Pitch	2/3

Overspeed	2250 mn <sup>-1</sup>
Voltage Regulation (steady)	±1%

#### **CONTROL PANEL**

Make	DeepSea
Model	7000 Series

The DSE 7000 series is an Auto Start Control Module for single genset applications. It includes a backlit LCD display which clearly shows the status of the engine all the times. This module can either be programmed using the front panel or by using the DSE configuration suite PC software.

#### Metering and Alarm Indications:

- Generator frequency
- Underspeed, Overspeed
- Generator volts (L-L-L-N)
- Generator current
  - Engine oil pressure
- Engine coolant temperature
- Hours run counter
- Battery volts
- Fail to start/stop
- Emergency stop
- Failed to reach loading voltage/frequency
- Charge fail
- Low DC Voltage
  - CAN diagnostics and CAN fail/error

## STANDARD SPECIFICATIONS

230 KVA

**3 PHASE** 

50Hz

#### 1. ENGINE

Perkins four stroke heavy duty high performance industrial type diesel engine.

#### 2. ENGINE FILTRATION SYSTEM

- Cartridge type dry air filter.
- Two cartridge type fuel filter.
- Full flow lube oil filter.
   All filters have replaceable elements.

#### 3. COOLING RADIATOR

Radiator and cooling fan, complete with safety guards designed to cool the engine at high ambient temperatures (consult your dealer for de-ration factors)

#### 4. EXHAUST SYSTEM

Exhaust gas flow Maximum allowable back pressure 31..3 (m3/min) 18.0 (kPa)

#### **5. CIRCUIT BREAKER TYPE**

3 pole MCCB. (4 pole is optional)

#### **6. FUEL SYSTEM**

The baseframe design is incorporated with an integral fuel tank with a capacity of approx.. 8 hours running at Full load. The tank is supplied complete with fill cap breather, fuel feed and return lines to the Engine and the drain plug.

#### 7. ALTERNATOR

#### 7.1 INSULATION SYSTEM

- The insulation system is Class H.
- All windings are impregnated in either a triple dip thermoset-Ting liquid, oil and acid resisting polyester varnish or vacuum pressure impregnated with a special polyester resin.
- Heavy coat of antitracking varnish additional protection Against moisture or condensation.

#### 7.2 AUTOMATIC VOLTAGE REGULATOR (AVR)

The fully sealed Automatic Voltage Regulator maintains

The Voltage Regulation at  $\pm 1\%$ . Nominal adjustment by means of a trim pot incorporated on the AVR.

#### 8. MOUNTING ARRANGEMENT

#### 8.1 COUPLING

The Engine and Alternator are directly coupled by means of an SAE flange. The Engine flywheel is flexibly coupled to the Alternator rotor.

#### **8.2 ANTI-VIBRATION MOUNTING PADS**

Anti-Vibration pads are affixed between tge Engine/Alternator feet and the Baseframe thus ensuring complete vibration isolation of the rotating assembly.

#### **8.3 SAFETY GUARDS**

The Fan & Fan Drive along with the battery Charging Alternator are Safety Guard protected for personnel protection.

# 60Hz

# 250 KVA

3 PHASE

#### 9. FACTORY TEST

- The Generating set is load tested before dispatch
- All protective devise control functions and site load conditions are simulated. The generator and its systems are checked before dispatch.

#### **10. EQUIPMENT FINISHING**

All mild steel components are fully degreased and painted with powder coated paint to ensure maximum scuff resistance and durability.

#### 11. DOCUMENTATION

Operation & Maintenance manual, Circuit wiring diagrams and Commissioning/ Fault Finding instruction leaflets are accompanied with the Generator.

#### 12. QUALITY STANDARDS

The equipment meets the following standards, BS4999, BS5000, BS5514 IEC 60034, VDE0530, NEMA MG 1.22 and ISO 8528.

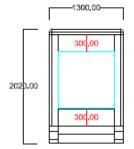
#### 13. WARRANTY

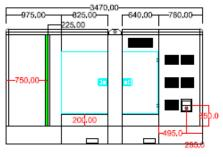
All of the Generating sets are covered under a warranty policy For a period of 12 months or 1000 working hours. Warranty of the equipment is in line with manufacturers warranty terms & conditions. (check warranty statement for more details, as it may vary for different countries.)

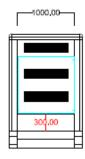
In line with the continuous product development, we reserve The right to change specifications without notice.

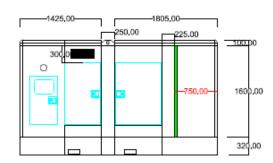
#### STANDARD GENERATOR DIMENSION AND WEIGHT

#### Silent Type ( with Soundproof Canopy)









#### Open Type ( without Soundproof Canopy)

